



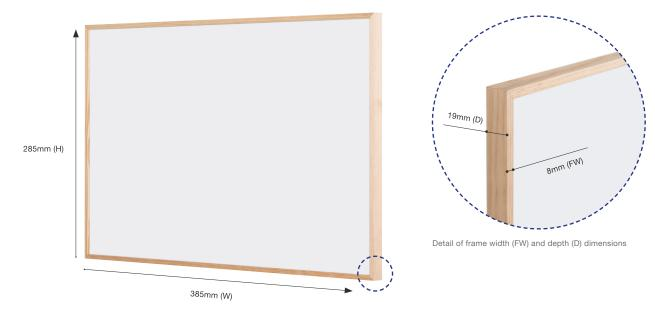
GUIDELINES TO CUSTOMISE BOARDS

This document defines the guidelines to create customised boards.

1. Choose your frame design

The first step to getting your custom board is to choose a frame and size of the board. Explore our customisation options according to your preferences.

Example of board's dimensions.



Example of New Basic board dimensions 385(W)x285(H)x19(D)mm

The format for the board dimensions specified in this document is width x height x depth. Beneath each product, the dimensions for the front and depth are indicated. An example of these measurements can be seen in the detailed image.

Maya







Frame dimensions: 20(FW)x12(D)mm

BOARD DIMENSIONS (MM)	ARTWORK DIMENSIONS (MM)	VISIBLE AREA (MM)
210x300x12	183x273	170x260
600x450x12	573x423	560x410
900x600x12	873x573	860x560
1200x900x12	1173x873	1160x860
1200x1200x12	1173x1173	1160x1160
1500x1000x12	1473x973	1460x960
1500x1200x12	1473x1173	1460x1160
1800x900x12	1773x873	1760x860
1800x1200x12	1773x1173	1760x1160
2000x1000x12	1973x973	1960x960
2000x1200x12	1973x1173	1960x1160
2400x1200x12	2373x1173	2360x1160

Ayda







BOARD DIMENSIONS (MM)	ARTWORK DIMENSIONS (MM)	VISIBLE AREA (MM)
210x300x7	183x273	174x264
600x450x7	573x423	564x414
900x600x7	873x573	864x564
1200x900x7	1173x873	1164x864
1200x1200x11	1173x1173	1164x1164
1500x1000x11	1473x973	1464x964
1500x1200x11	1473x1173	1464x1164
1800x900x11	1773x873	1764x864
1800x1200x11	1773x1173	1764x1164
2000x1000x11	1973x973	1964x964
2000x1200x11	1973x1173	1964x1164
2400x1200x11	2373x1173	2364x1164

Suri





Frame dimensions: 20(FW)x8(D)mm

BOARD DIMENSIONS (MM)	ARTWORK DIMENSIONS (MM)	VISIBLE AREA (MM)
380x280x8	283x273	276x266
580x430x8	573x423	566x416
880x580x8	873x573	866x566
1180x880x8	1173x873	1166x866
1180x1180x8	1173x1173	1166x1166
1480x980x8	1473x973	1466x966
1480x1180x8	1473x1173	1466x1166
1780x880x8	1773x873	1766x866
1780x1180x8	1773x1173	1766x1166

New Generation A9







Frame dimensions: 10(FW)x18(D)mm

BOARD DIMENSIONS (MM)	ARTWORK DIMENSIONS (MM)	VISIBLE AREA (MM)
585x435x18	573x423	564x414
885x585x18	873x573	864x564
1185x885x18	1173x873	1164x864
1185x1185x18	1173x1173	1164x1164
1485x985x18	1473x973	1464x964
1485x1185x18	1473x1173	1464x1164
1785x885x18	1773x873	1764x864
1785x1185x18	1773x1173	1764x1164
1985x985x18	1973x973	1964x964
1985x1185x18	1973x1173	1964x1164
2385x1185x18	2373x1173	2364x1164

Infinity







BOARD DIMENSIONS (MM)	ARTWORK DIMENSIONS (MM)	VISIBLE AREA (MM)
600x450x22	568x418	554x404
900x600x22	868x568	854x554
1200x900x22	1173x868	1154x854
1200x1200x22	1168x1173	1154x1154
1500x1000x22	1468x973	1454x954
1500x1200x22	1468x1173	1454x1154
1800x900x22	1768x873	1754x854
1800x1200x22	1768x1173	1754x1154
2000x1000x22	1968x973	1954x954
2000x1200x22	1968x1173	1954x1154
2400x1200x22	2368x1173	2354x1154

Kamashi



*Available in several colors



Frame dimensions: 42(FW)x19(D)mm

BOARD DIMENSIONS (MM)	ARTWORK DIMENSIONS (MM)	VISIBLE AREA (MM)
600x450x19	530x380	515x365
900x600x19	830x530	815x515
1200x900x19	1130x830	1115x815

New Basic



*Available	in	several	colors



Frame dimensions: 8(FW)x19(D)mm

BOARD DIMENSIONS (MM)	ARTWORK DIMENSIONS (MM)	VISIBLE AREA (MM)
385x285x19	375x275	370x270
585x385x19	575x375	570x370
885x585x19	875x575	870x570

Basic & Natural



*Available in several colors



Frame dimensions: 16(FW)x14-16(D)mm

BOARD DIMENSIONS (MM)	ARTWORK DIMENSIONS (MM)	VISIBLE AREA (MM)
300x200x16	275x175	265x165
400x300x16	375x275	365x265
600x400x16	575x375	565x365
600x450x16	575x425	565x415
800x600x16	775x575	865x565
900x600x16	875x575	865x565
1200x900x16	1175x875	1165x865

Essential



*Available in several colors



Frame dimensions: 22(FW)x19(D)mm

ARTWORK DIMENSIONS (MM)	VISIBLE AREA (MM)
569x369	555x355
569x419	555x405
869x569	855x555
1169x869	1155x855
1469x969	1455x955
1469x1169	1455x1155
1769x869	1755x855
1769x1169	1755x1155
1969x969	1955x955
1969x1169	1955x1155
2369x1169	2355x1155
	569x369 569x419 869x569 1169x869 1469x969 1469x1169 1769x869 1769x1169 1969x969

Prime



*Available in several colors



Frame dimensions: 32(FW)x19(D)mm

BOARD DIMENSIONS (MM)	ARTWORK DIMENSIONS (MM)	VISIBLE AREA (MM)
600x400x19	548x348	535x335
600x450x19	548x398	535x385
900x600x19	848x548	835x535
1200x900x19	1148x848	1135x835
1500x1000x19	1448x948	1435x935
1500x1200x19	1448x1148	1435x1135
1800x900x19	1748x848	1735x835
1800x1200x19	1748x1148	1735x1135
2000x1000x19	1948x948	1935x935
2000x1200x19	1948x1148	1935x1135
2400x1200x19	2348x1148	2335x1135

Clock



*Available in several colors



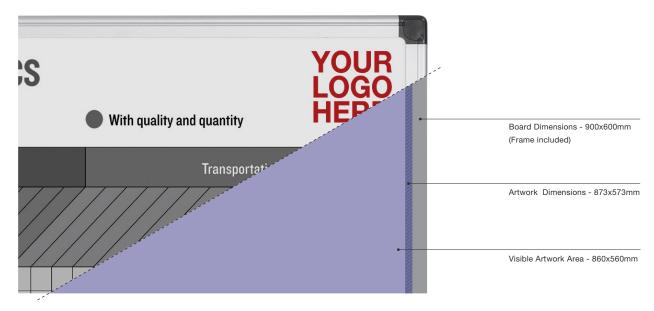
Frame dimensions: 27(FW)x16(D)mm

BOARD DIMENSIONS (MM)	ARTWORK DIMENSIONS (MM)	VISIBLE AREA (MM)
450X300x16	423X273	415x265

2. Prepare your artwork

Example of artwork dimensions.

Ensure that your artwork aligns with the guidelines for the selected frame type and is sized according to the example provided below.



Example of artwork for a Maya frame size of 900x600mm


The dimensions of the visible area incorporate the required tolerances to prevent the drawings from being overlapped by the frame. Other sizes or types of product frames must be analyzed.

Specifications about the artwork file

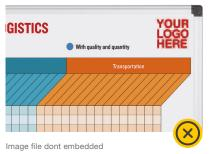
- The artwork: File to be sent in editable PDF format, converted into lines and in jpg format at 300 dpi. Images must also be at 300 dpi resolution and always embedded.
- 2. Production process: Due to the technical features of the printing production process, we can't guarantee a perfect match with the original pantone colours in the metal plate printing, and variations may occure in subsequent production. There may be a tolerance of ±2mm during the production and assembly process.

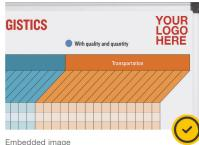












Request a design artwork

To ensure optimal results, we request artworks files with the defined specifications. In the event that you are unable to do so, our internal design department can provide the necessary assistance, which may involve additional charges.

To request a design artwork by the Bi-silque team, it is required to fulfill the following application form:

Download Design Work Request [